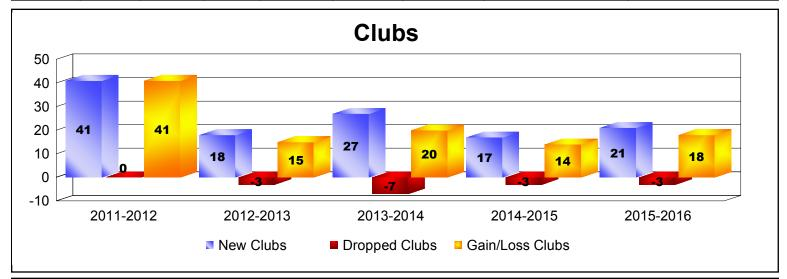
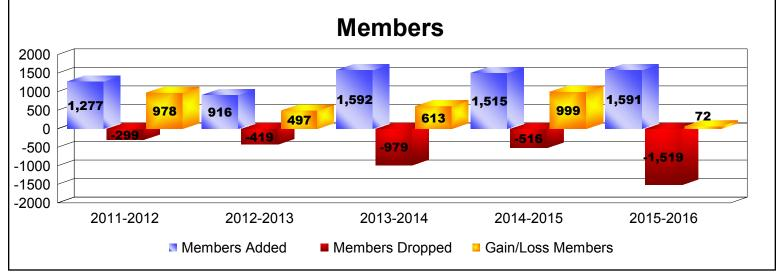
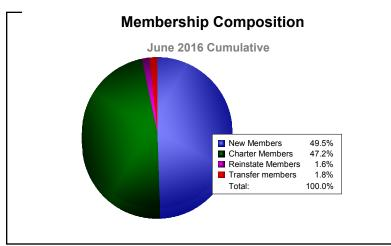
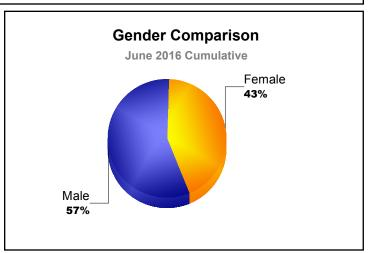
District 386 As of June 2016 Cumulative

Year	New Clubs	Dropped Clubs	Gain/ Loss Clubs	New Members	Charter Members	Reinstate Members	Transfer Members	Total Member Added	Total Members Dropped	Gain/ Loss Members
2011-2012	41	0	41	324	899	10	44	1277	-299	978
2012-2013	18	-3	15	383	488	21	24	916	-419	497
2013-2014	27	-7	20	709	836	23	24	1592	-979	613
2014-2015	17	-3	14	824	638	18	35	1515	-516	999
2015-2016	21	-3	18	787	751	25	28	1591	-1519	72
Average	25	-3	22	605	722	19	31	1378	-746	632









MBR0065 Page 1 of 1 9/15/2016 10:44:45AM